# P.2 RELIGIOUS EDUCATION

# NOTES FOR TENTO

#### THEME: CHRISTIANS LIVING TOGETHER IN GOD'S FAMILY

Learning outcome5: The child understands the death and resurrection of Jesus and appreciates his love and joy of resurrection.

#### Lesson one

Sub-theme: Knowing Jesus' love for us

#### Telling the events of the last supper that Jesus had with his disciples

- -Jesus sat on the same table with his disciples
- -He shared a meal with them.
- -He took a cup of wine and gave thanks to God then he gave his disciples to drink. (Symbolizing Jesus' blood)
- -He shared bread with his disciples. (Symbolizing Jesus' body) Bible reading, **Luke 22:7-20**


#### Lesson two

Jesus' disciples

Judas IscariotAndrewSimon PeterBartholomewJohnPhilip of Bethsaida

Matthew Thomas

Thaddaeus- Judas Simon the Zealot James son of Zebedee James son of Alphaeus



## How Jesus showed love and care to people

- -God wants us to love one another as he loved us.
- Jesus died for our sins on the cross.
- -Fed the hungry
- He healed the sick
- Etc

#### Lesson four and five


#### What happened before and during Jesus' death [events?]

Jesus went through the following.


- -He was betrayed by Judas Iscariot.
- -He was arrested and beaten.
- He was stripped naked.
- -He was forced to carry a big cross.
- -He was crowned with a crown of thorns.

- -He fell down three times with the big cross.
- -He was nailed unto the cross.
- He was given bitter wine while on the cross.
- -He finally died on the cross. **Pentagram bk2** pg 36-38

Name the events Jesus went through before the crucification on the cross.



- -He was carried into the tomb by Joseph of Arimethea.
- -Joseph placed a very big stone unto the entry of the tomb.



Things which happened on the resurrection of Jesus.

Resurrection means to come to life after death.

- -Mary Magdalene went to the tomb to pour perfume unto the body of Jesus.
- She found the tomb open.
- Jesus had resurrected.
- -She ran to the colleagues and informed them
- He over came death.
- -He rose from the dead.
- -He appeared to his apostles.
- -He lives with us today.
- -That's why Christians celebrate Eater Sunday.

Pentagram bk2 page 40-41

Learning outcome6: The child knows the Christian ways of worshipping and appreciates God at home, school and church.

Lesson seven

Sub-theme: Worshipping God.

To worship God means to put God at the top of everything. Exodus 20:3

#### Why do we worship God.

-To thank Him. -To ask for protection, riches, -To tell him about our problems.

- To praise Him.

# Pentagram bk2 page 43-47

#### Ways of worshipping God.

[How can we worship God?] -By reading the Bible. -By listening to gospel music.

-By praying. -By listening to the - Offering to God. -By singing. preachers.

Praising in a song

Read the word

Preaching the word

Abraham Offering the son

#### Lesson eight

#### Where can we worship God from?

God can be worshipped from anywhere anytime but there some areas designed to worship God from like;

- The church

- The temples

- The synagogues Other places can be; - The home

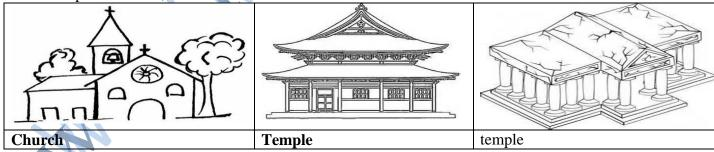
The vehicles

- The open places like our school field.

- The kitchen

- The garden

- E.t.c



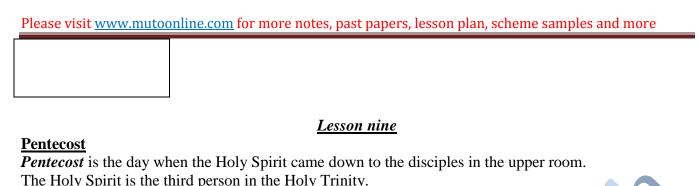
Pentagram bk2 page 46-47

#### Occasions for prayers

-Before and after. -Before and after the journe

- During times of joy e.g. birthday, baptism, dedication, introduction, wedding, graduation, e.t.c.
- -During times of sorrow e.g. sickness and death.
- -Before and after sleeping. -E.t.c

Draw yourself worshipping



- Before Jesus went to heaven after resurrection.
- He promised to send us a helper.
- The helper is the Holy Spirit.
- Forty days after Easter the disciples received the Holy Spirit.
- Pentagram bk2 pages 50-51



#### Lesson ten

#### What did the disciples get from the Holy Spirit?

- They started performing miracles.
- They spoke in different languages.
- They healed the sick.
- They got confidence to speak about God.

#### NB; Even today the Holy Spirit helps Christians.

- It helps us to worship God.
- It helps us to pray.
- It helps us to know what is good and bad.
- It helps to understand the word of God.
- It helps us to be obedient, self-controlled, kind, patient, and e.t.c.
- It helps us to overcome challenges.

Learning outcome7: the child understands the importance of serving others, is ready to persevere and looks for ways of serving.

#### Lesson eleven

# Sub-theme: Service

**Needs** are things people need in order to live healthily and safe.

#### Types of needs

- Luxury needs

Basic needs

*Luxury needs* are the needs that man can go without e.g. a television *Basic needs* are those that man can not do without.

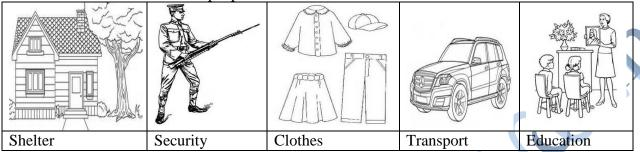
#### Please visit <a href="https://www.mutoonline.com">www.mutoonline.com</a> for more notes, past papers, lesson plan, scheme samples and more

Needs of peopleSecurityEducationMedical careFoodMoney

Shelter Water Clothes Transport

# Pentagram bk2 pages 52-53

Draw and name three needs of people.



# Discovering the needs of people

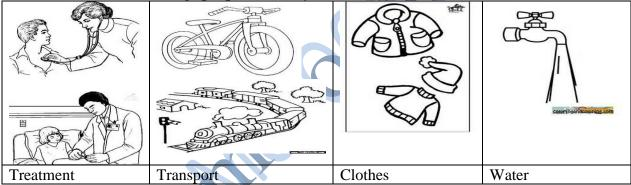
How do we discover the needs of people?

- by asking them
- by visiting them
- by observing them as they move

- by debating on the problems of different areas

# Pentagram bk2 pages 54-55

Draw and name four things people need in your area



#### Lesson twelve

# **How did Jesus show His Kindness?**

- Jesus was kind to all people
- He helped people in many different ways
- He made the lame to walk
- He made the deaf to hear.
- He made the blind see.
- He made the dumb talk

- He fed the hungry [500 people]
- He died for our sins on the cross
- He loved the children
- He forgave people the bad things they did to others.
- He rose from the dead

#### **Bible reading**

#### How Jesus showed his kindness

Jesus' visit to Mary and Martha [Luke 11: 38-41] Jesus' raises Lazarus from the dead. [John 11: 17-44]

#### Lesson thirteen

#### Caring for the people with special needs

#### Helping people with disabilities

- washing for them
- cooking for them
- feeding them

- encouraging them
- taking them to health centers
- speak for them (those who can't speak)
- e.t.c



Some people have these problems

- Some can not see
- Some can not hear
- Some can not walk
- Some can not talk

- Some can not hold
- Some can not think
  - well

Some can not stand/sit

People with such problems are called disabled. They need our support, care, love and attention. Draw Simon Peter and John heal a disabled person.



Learning outcome8: The child is able to understand the importance of serving others; is ready to persevere and looks for ways of serving.

#### Lesson fourteen

## Difficulties Jesus met when healing the sick. [Matt 12: 9-14]

- Some people did not thank him.
- Some other people were teasing him.
- Some others did not believe that Jesus had the power to heal them.
- Some people did not want to see Jesus healing the sick.
- Some other wanted to kill him instead.

#### Pentagram bk2 pages 60-61

#### Ways in which we have helped others

- Sharing with them
- Showing love

- Encouraging them
- Directing them Showing empathy
- Praying for them

# Problems we face while helping others

- Some people are not thankful.
- Some people do not want the help.
- Some people take the helper unserious.
- Some times we get accidents as we serve others
- Etc

#### What we do when discouraged as we help others

- Never give up.

- Forgive those who discourage.

- Pray for them.
- Reflect on the goodness of helping others.

